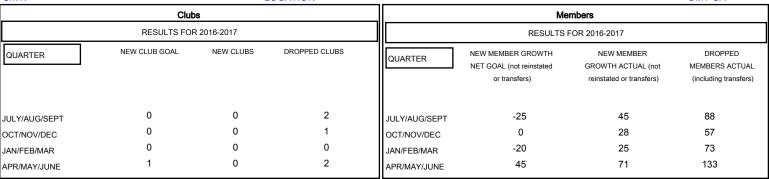


MONTHLY MEMBERSHIP PROGRESS REPORT

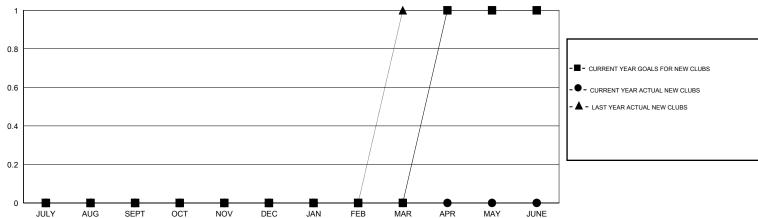
District 202 K

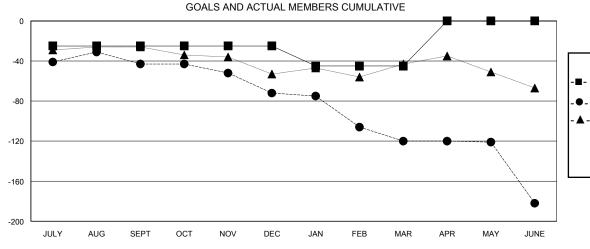
Results as of: 6/30/2017

OPEN LOCATION NEW ZEALAND GMT CA



GOALS AND ACTUAL NEW CLUBS CUMULATIVE





- ■ - N	EW MEMBI	ER GROW	TH NET C	OAL	
-●- N	EW MEMB	ER GROV	VTH ACTL	IAL	
- ▲ - ι	AST YEAR	R MEMBER	RSHIP AC	ΓUAL	

DROPPED CLUBS: 5	
DROPPED MEMBERS	
DECEASED	33
CLUB CANCELLED	8
OTHER	310
TOTAL	351

53 CLUBS OF 82 ADDED 1 OR MORE	GENDER DISTRIBUTION			
NEW MEMBERS	MALE FEMALE	1,097 (68.95%) 494 (31.05%)		

CLICK HERE FOR CUMULATIVE

MEMBERSHIP DATA

TOTAL FAMILY UNIT MEMBERS 207

FAMILY MEMBERS PAYING HALF 104

DUES